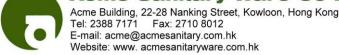
Acme Sanitary Ware Co Ltd



PROJECT	REF	REV	ITEM CODE	
LOCATION	DATE		PAGE	

SANITARY WARE SPECIFICATION SHEET

Item Descriptions | Mediclinics "Speedflow@Plus" (Spain)

Stainless Steel AISI 304 inside cabinet automatic hand dryer with an ionizer in

bright finish

Dimensions L290 x W100 x H270 mm

Model M17AC-I

Material/ Finish Stainless Steel / Bright Finish

Manufacturer Mediclinics, S.A. (Spain)

Supplier Acme Sanitary Ware Co. Ltd

Mr. Eric Wong/ Mr. Don Yuen

Contact Tel/Fax (852) 2388-7171 / (852) 2710-8012

E-mail acme@acmesanitary.com.hk
Website www.acmesanitary.com.hk

General description

- The Speedflow® Plus line of hand dryers is categorized within the eco-fast range of product but with the added value of complying with the requirements of ADAAG for accessibility of public washrooms.
 This regulation requires that the depth of the dryer cannot exceed 100 mm to facilitate access and movement to people with disabilities inside the washroom.
- The new Speedflow® Plus hand dryer is especially suitable for places with a high traffic frequency such as airports, shopping centers, sports facilities, etc.
- Energy efficient, this hand dryer presents very low power consumption. With a maximum power of 850 W, this hand dryer, depending on the configuration applied, consumes only between 0.6 and 2.8 watts per drying cycle and 0.4 W in stand-by mode, one of the lowest energy consumption in the market.
- Fast (maximum air speed 400 km/h) and quiet (57-65 dBA).
 Dries hands in only 12 seconds.
- $\cdot\,$ Adjustable power motor to regulate power consumption between 180 and 850 W.
- It incorporates as standard a HEPA filter medium that filters solid particles in suspension and can optionally incorporate an ionizer ("Ion Hygenic") that purifies the air through negatively charged particles (anions).
- · Micro-switch "ON/OFF" located on the electronic board. Allows to activate/deactivate the heating element.
- Detection of fixed targets. If a static object is detected in front of the sensor, the hand dryer automatically stops at 3-5 seconds as a safety measure.
- Automatic safety cut-out. After 30 seconds of continuous use the device switches off automatically.



M17A-I White epoxy finish



M17AB-I Matte black epoxy finish




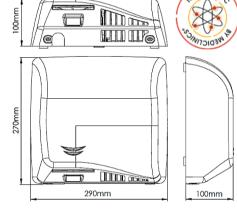
M17AC-I Bright finish



M17ACS-I Satin finish







Technical Specifications

Voltage	220- 240 V
Frequency	50/60 Hz
Electrical Isolation	Clase I
Total power (H.E. ^(*) On)	675-850 W
Total power (H.E.(*) Off)	180-350 W
Consumption	2.8-5 A (230 V)
Motor power	350 W
Rpm	23,000 - 32,000
Heating element power	0 ó 500 W (switch "ON/OFF")
Dimensions	270x290x100 mm
Weight	3.2 Kg
Cover thickness	1.5 mm
Drying time	10 – 12 sec.
Air velocity	290-400 Km/h
Air temperature (10 cm distance/25°C)	42 °C
Noise level (at 2m)	57-65 dBA
Protection rating	IP23

Note:















Acme Buildin, Tel: 2388 717 E-mail: acme Website: www

Acme Building, 22-28 Nanking Street, Kowloon, Hong Kong Tel: 2388 7171 Fax: 2710 8012 E-mail: acme@acmesanitary.com.hk Website: www. acmesanitaryware.com.hk

PROJECT	REF	REV	ITEM CODE	
LOCATION	DATE		PAGE	

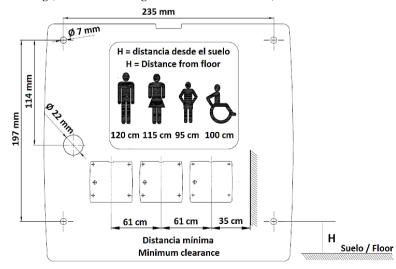
SANITARY WARE SPECIFICATION SHEET

Components and materials

- MOTOR: high pressure class F, with self-resettable safety cut-out and adjustable speed between 23,000 and 32,000 rpm. This regulation is carried out manually by means of a potentiometer located on the electronic board and allows the regulation of the electrical consumption of the hand dryer. The motor has been configured to have a soft start that extends its life and dampens noise when starting.
- **ELECTRONIC DETECTION SENSOR**: by infrared beam with detection distance adjustable by potentiometer between 5 and 20 cm. It incorporates a safety system that detects any fixed target and makes hand dryer stops automatically in case a fixed object is placed in front of the sensor. In addition it has an automatic disconnection system of the unit after the 30 seconds of continuous use of the dryer.
- 500 W HEATING ELEMENT: made of Ni-Cr and with a self-resettable safety cut-out. It can be switched off manually thanks to a "ON / OFF" micro-switch located on the electronic board, allowing the electric consumption regulation of the hand dryer. In case of motor failure the heating element is immediately switched off automatically.
- COVER: one-piece, 1.5 mm thick and ultra-flat (only 100 mm deep), thus fulfilling the requirements of the ADA American accessibility regulations. It is fixed to the base by means of 2 safety screws and with a special Speedflow® supplied wrench, giving this hand dryer a great robustness and avoiding an undue access to the device interior.
- BASE PLATE: made of aluminum, it incorporates acoustic dampening elements (silent-blocks) for the suppression of mechanical vibrations in its rear part which together with a thoughtful internal design make this hand dryer one of the quietest of its class.
- FAN SCROLL: made with Polyamide 6 (PA 6) incorporating a flame retardant additive (UL 94 V0) that increases the resistance to plastic ignition and once ignited reduces the rate of flame propagation.
- HEPA FILTER MEDIUM CARTRIDGE: which filters solid particles in suspension, improving air quality significantly. It is a filter that traps some of the micro-particles contained in the air, such as: pollen, dustmites, fungi, tobacco smoke, etc. Furthermore, this cartridge also contains an activated carbon filtering medium that neutralizes odors and absorbs fumes and gases, improving the quality and the cleaning of the indoor air in the bath and thus avoiding bad odors.
- · IONIZER: cleans and purifies the air through negative ions (anions) that remove microscopic particles from the air and make it healthier (optional)
- · ODOR NEUTRALIZER TABLET: an optional odor neutralizer for a cleaner and more pleasant atmosphere in the bathroom is available (Code RCPOM14).
- WALL FIXING ELEMENTS: stainless steel screws for brick wall with their corresponding plastic plugs are provided with the hand dryer. Operation

Place the hands under the air outlet. The dryer will automatically start the drying cycle and continue without interruption as long as the hands remain in the sensor actuating area. The appliance will stop working 2 seconds after the hands are removed from the air circulation or after 30 seconds of continuous use of the appliance.

Mounting (Recommended heights distance from the floor)



Codes	Cover material	Cover finish
M17A-I	Steel	White
M17AB-I	Steel	Black
M17AC-I	Stainless Steel	Bright
M17ACS-I	Stainless Steel	Satin

Cover removal: https://youtu.be/HYeOSTJatxk

Distance detection and power adjustment :

https://youtu.be/pi7CBiLll-Y

Electronic circuit board replacement :

https://youtu.be/9Mfgl7GXVzQ

Motor replacement: https://youtu.be/A5Pom5xrdMI

LEDs cable replacement: https://youtu.be/5eb77RwSqBA

Heating element replacement: https://youtu.be/dTiS-iglts4

HEPA filter media replacement : https://youtu.be/5JIOloJCx0M

Note: Note: https://youtu.be/hw-DLTykB74













Acme Sanitary Ware Co Ltd

Acme Building, 22-28 Nanking Street, Kowloon, Hong Kong Tel: 2388 7171 Fax: 2710 8012 E-mail: acme@acmesanitary.com.hk Website: www. acmesanitaryware.com.hk

HAND DRYERS

Table

	MODEL	MODEL OPERAT		TION DIMINENSIONS		_ <u> </u> <u> </u> <u> </u> <u> </u>	ADJUSTABLE	MOTOR			TRAFFIC FREQUENCY			
		manuals	sensor	or (mm)	lonizer	lonizer HEPA filter media Drain Pipe	POWER	induction	brush	brushless	HIGH	MEDIUM	LOW	
	dualflowr	1110				Τ	_					uolfler	radire.	
		LUS									_	ualflo	upius	
	M24A	-	•		8	•	8				•	•	\vdash	
	M24AB		•		*	•	*				•	•	\vdash	
	M24ACS		•	.320xD228xH665	*	•	*	_			•	•	\vdash	
	M14A		•		*	•	8	•		•		•	$\overline{}$	
	M14AB		•			•	8	•		•		•	\vdash	
	M14ACS					•	8	•		•	10 .	•	1.0	
	mochflow's	XUS / m		w.						ma	chflow plu		annow.	
	M19A M19AB		•	-	8	8		•			•	•	-	
1			•	l	8	8		•			•	•	\vdash	
	M19AC	-	•		*	*		•			•	•	\vdash	
	M19ACS		•	L213xD170xH330	*	*		•			•	•	\vdash	
	M09A	\longrightarrow	•		*	*		•		•		•	\vdash	
_	M09AB		•		8	8		•		•		•	\vdash	
	M09AC		•		*	*		•		•		•	\vdash	
	M09ACS	nolare /	•	alti acco		*		•		•	au alua	•	151	
	speedflou	pros/		allow"		_			S		ow plus/		IIIOW*	
	M17A		•		8	•		•		•		•		
- Carr	M17AB		•		8	•		•		•		•		
	M17AC		•		*	•		•		•		•		
-	M17ACS M17AF		•		8	•		•		•		•		
- 11-	M06A		•	L290xD100xH270	8	•		•		•		•	\vdash	
			•	(INSIDE CABINET)				•				•		
	M06AB M06AC		•					•		•		•		
	M06ACS		÷					_		•		•		
	M06ACS M06AF		÷					•		·		÷		
	soniflow*		•							_			niflow•	
1	E05	•								•		•		
	E05B	•								•		•	$\overline{}$	
100	E05C	•		L276xD214xH245						•		•	-	
	E05CS	•								•		•	$\overline{}$	
	E85	•		L282xD215xH255						•		•		
	E88	•		LEGENDETSKITESS						•		•		
	E88B	•								•		•		
	E88C	•		L278xD212xH248						0		•	$\overline{}$	
	E88CS	•								0		•	-	
	E880	•		1						•		•	-	
	E05A		•	 	•					•		•	-	
	E05AB		•	L276xD214xH245	•					•		•		
	E05AC		•		•					•		•		
the min	E05ACS		•		•					•		•		
	E85A			L282xD215xH255						•		•		
	E88A		•	L278xD212xH248	•					•		•		
	E88AB		•		•					•		•		
	E88AC		•		•					•		•		
	E88ACS		•		•					•		•		
	E88AO		•		•					•		•		
	mediflow•											med	diflow	
	M02A		•		•					•			•	
D-	M02AB		•		•					•			•	
	M02AC		•		•					•			•	
	M02ACS		•	L275xD164xH325	•					•			•	
	M03A		•	E213KD104KH3Z3	•					•			•	
Jane !	M03AB		•		•					•			•	
	M03AC		•		•					•			•	
	M03ACS		•		•					•			•	
-	optima											0,	otima	
	M99A		0	L260xD150xH302	0				0				0	
	M99AC		0		0				0				0	
	M99ACS				0				0				0	
-	juniorplus											Ur	riorplus	
	M88APLUS		0	L253xD150xH303	0				0				0	
1 3	M88PLUS	0		L253xD153xH303					0				0	
	smartflow											sm	artito	JUJ-
	M04A		0		0					0				0
	M04AC		0	L147xD138xH259	0					0				0
12	M04ACS		0		0					0				0
					÷ 0.	tional					•	•		